DOCUMENT NUMBER S04-H046-01E

SLCFP-2A1 Series LC DUPLEX ADAPTOR - SC-Footprint Type -

TECHNICAL SPECIFICATIONS



SEIKOH GIKEN Co., Ltd.

Fiber Optic Products Division 296-1, MATSUHIDAI, MATSUDO-SHI, CHIBA, 270-2214 JAPAN. TEL: +81-47-388-6111 FAX: +81-47-388-4477 SLCFP-2A1 Series LC DUPLEX ADAPTOR - SC-Footprint Type - TECHNICAL SPECIFICATIONS

S04-H046-01E August 2010

Copyright © 2010 by **SEIKOH GIKEN Co.,Ltd.** All right reserved.

The information contained herein shall not be reproduced or disclosed to any third party without the express written consent of SEIKOH GIKEN Co., Ltd. The specifications contained herein are subject to change without notice.

Please address any questions, comments, and suggestions to:

SEIKOH GIKEN USA, Inc.

4405 International Blvd., Suite B109 Norcross, GA 30093 U.S.A. TEL: +1-770-279-6602 FAX: +1-770-279-8839

SEIKOH GIKEN Europe GmbH

Siemensstrasse 9 D-63263 Neu-Isenburg, Germany TEL: +49-6102-297-701 FAX: +49-6102-297-750



TABLE OF CONTENTS

Sec	ction		Page
1	SCO	PE	1
2	PAR	T NUMBER	1
3	GEN	2	
	3.1	Parts and Materials	2
	3.2	Physical Dimensions	2
	3.3	General Tolerance	2
	3.4	Insertion Loss	2
	3.5	Appearance	3
4	PAC	KING	4
5	IDEN	NTIFICATION	4
6	HAN	DLING AND CARE	4
	6.1	Conditions of Storage	4
	6.2	Precautions of Use	4
	6.3	Disposal	4

Table

Part Number	1
Parts and Materials	2
General Tolerance	2
Insertion Loss and Measurement Conditions	3

Figure

Figure 1	Insertion Loss and Measurement System	3
Figure 2	SLCFP-2A1 Series Adaptor	5
Figure 3	©Cap	7
Figure 4	Cut-hole Dimensions for Reference	7



S04-H046-01E SLCFP-2A1 Series



1 SCOPE

These specifications apply to the SLCFP-2A1 series LC duplex adaptor - SC-footprint type - supplied by SEIKOH GIKEN Co., Ltd.

2 PART NUMBER

Part number of the adaptor is shown in Table 1.

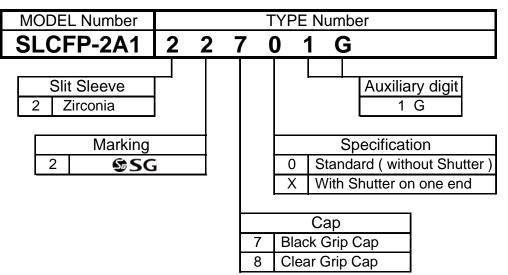


Table 1 Part Number



3 GENERAL SPECIFICATIONS

3.1 Parts and Materials

Parts and materials are shown in Table 2.

No.	Part Name	Qty	Material	Notes
1	Housing	1	PEI	Blue, Flammability UL94 V-0
2	Split Sleeve	2	Zirconia Ceramics	-
3	Sleeve Holder	2	PEI	Flammability UL94 V-0
4	Plate	1	Stainless Steel	-
5	Shutter	1	Stainless Steel	-
6	Cap	4	PC	Flammability UL94 V-0

Table 2 Parts and Materials

Note: Item on Table 2 corresponds to the item reference number on Figure 2, 3.

3.2 Physical Dimensions

Figure 2 shows the SLCFP-2A1 series adaptor.

Figure 3 shows the part dimensions.

- In accordance with IEC 61754-20 Type LC connector family.
- In accordance with JIS C 5965-20 Type LC connector family.
- 3.3 General Tolerances

Permissible deviation in dimensions without tolerance indication is in accordance with ISO 2768-m (JIS B 0405-m), as shown in Table 3.

Basic size	step [mm]	Permissible deviation [mm]	
Over	Under		
0.5	3	±0.1	
3	6	±0.1	
6	30	±0.2	
30	120	±0.3	

Table 3 General Tolerance (ISO 2768-m)

3.4 Insertion Loss

Insertion loss of the adaptor and measurement conditions are shown in Table 4. Figure 1 shows the measurement system.



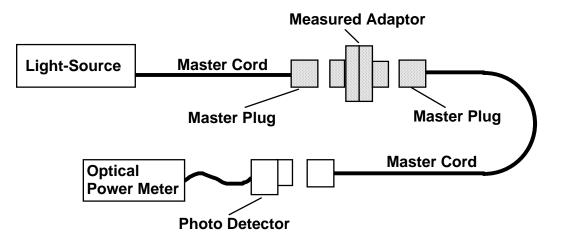


Figure 1 Insertion Loss Measurement System

	Part Number	SLCFP-2A1 22**1G	
	Insertion Loss	0.2 dB or less	
	Light Source	LD	
Conditions	Wave Length	1.31 µm	
Conditions	Applicable Fiber	Single mode	
	Master Cord Type	PC, R20mm	

3.5 Appearance

There shall be no burrs or scratches that affect the product.



4 PACKING

The product is packed to prevent damage during shipment.

5 IDENTIFICATION

Identification label should indicate the part number and the lot number of the product(s) and should be permanently attached to the packing bag.

6 HANDLING AND CARE

6.1 Conditions of Storage

For storage of the product, keep in the packing bag and keep away from corrosive gas, high-temperature and humidity, extreme-low temperature and direct sunlight.

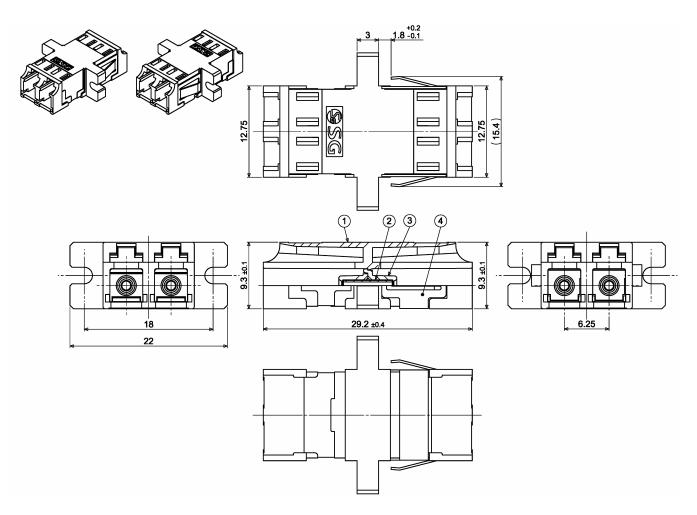
6.2 Precautions for Use

Contamination, oil, sweat and others debris on the inside of the slit sleeve may influence the performance of the product. If contamination is on the inside of the slit sleeve, clean the inside before connecting.

6.3 Disposal

When discarding this product, please follow the regulations of your own country.



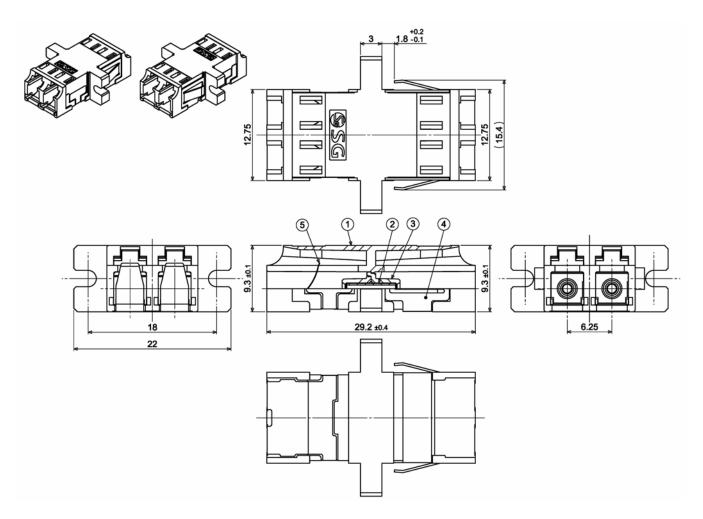


Note: This drawing does not include the cap.

Unit: mm

Figure 2-1 SLCFP-2A1 Series (Standard) Adaptor





Note: This drawing does not include the cap.

Unit: mm

Figure 2-2 SLCFP-2A1 Series (With Shutter) Adaptor



S04-H046-01E SLCFP-2A1 Series

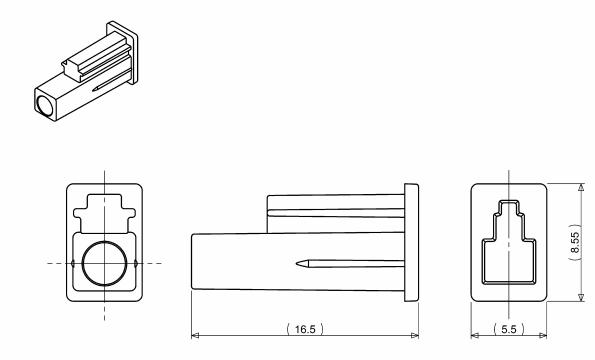
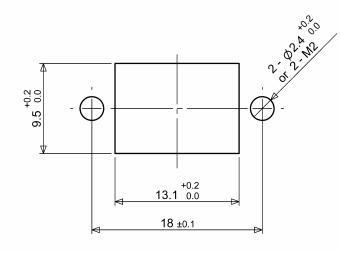


Figure 3 6 Cap







Unit: mm

Figure 4 Cut-hole Dimensions for Reference

